

Published by QIZ Deutsche Gesellschaft für Infernationale Zusammerscheft (027) GmbH



TRAINING NEEDS ASSESSMENT FOR ELECTRIC BUSES IN INDIA VOLUME I - IDENTIFICATION OF TRAINING NEEDS

Ì

11

Published by

Deutsche Gesellschaft für Internationale Zusammenarbeit (GIZ) GmbH

Integrated Sustainable Urban Transport Systems (SMART-SUT) B-5/2, Safdarjung Enclave New Delhi-110029 India

T 011-49495353 F 011-49495391 E giz-indien@giz.de

As at May 2021, New Delhi

Photo credits/ sources: GIZ and pManifold

Registered offices Bonn and Eschborn, Germany

Friedrich-Ebert-Allee 32 + 36 53113 Bonn, Germany T +49 228 44 60-0 F +49 228 44 60-17 66

Dag-Hammarskjöld-Weg 1 - 5 65760 Eschborn, Germany T +49 61 96 79-0 F +49 61 96 79-11 15

Prepared by

SMART-SUT (GIZ), pManifold Business Solutions Pvt Ltd and Vercos

Responsible

Juergen Baumann Project Director, SMART-SUT (GIZ)

Project Advisor

Laghu Parashar (GIZ)

Project Coordinator

Amegh Gopinath (GIZ)

Project Team

GIZ: Sudhanshu Mishra and Shirish Mahendru pManifold Business Solutions: Rahul Bagdia, Kunjan Bagdia, Shalini Chaudhary, Amarjit Singh Lakra, Jayant Deshmukh, Narayanan Sankar and Ajit Ganguly Vercos: Amit Singh Baghel


Editor

Shailendra Kaushik (Cities Forum)

Designer

Trinankur Banerjee

Photo Credits pManifold Business Solutions and GIZ



Contact

GIZ is responsible for the content of this publication. On behalf of the German Federal Ministry for Economic Cooperation and Development (BMZ)

Disclaimer

The content presented in this document has been compiled with the utmost care. Findings, interpretations and conclusions expressed in this document are based on information gathered by GIZ and its consultants, partners and contributors. GIZ does not, however, guarantee the accuracy or completeness of information in this document, and cannot be held responsible for any errors, omissions or losses arising directly or indirectly from the use of this document.

ACKNOWLEDGMENT

The team would like to thank the following public transport authorities (PTAs) for providing all necessary data and assistance during the detailed stakeholder consultations and surveys: Himachal Road Transport Corporation (Shimla-Manali), Navi Mumbai Municipal

Electric bus Vehicle Manufacturers: Tata Motors, Ashok Leyland, JBM-Solaris, Foton PMI, Olectra-BYD

Battery Manufacturers: Exicom, Sun Mobility, Grinntech

Charger Manufacturers: Exicom, Delta

Private Operators: Prasanna Purple, Hansa, Shyama Shyam

Policy Makers/

Government: Ministry of Housing and Urban Affairs, Department of

Heavy Industry, Ministry of Heavy Industries & Public Enterprises, Government of India, Ministry of Road Transport & Highways, Government of India

Institutions/ Associations:

Central Institute of Road Transport (CIRT), Automotive Skills Development Council (ASDC), Association of State Road Transport Undertakings (ASRTU), Society of Indian Automobile Manufacturers (SIAM), Bus Operator Confederation of India (BOCI), CEPT University, IIT Madras

Public Sector

Transport (Navi Mumbai), Bangalore

Metropolitan Transport Corporation

(Bangalore), and West Bengal Transport

Corporation (Kolkata). The team gratefully

acknowledges the support and knowledge

contribution from following organisations:

Undertakings: National Thermal Power Corporation Limited (NTPC), Power Grid Corporation of India Limited (PGCIL), Bharat Heavy Electricals Limited (BHEL)

Testing Agencies:

Automotive Research Association of India (ARAI)

Discoms: BSES Yamuna Power Limited

Additionally, we are thankful to Mr. Ravi Gadepalli (Consultant, UITP and The World Bank Group), Mr. Sumit Mishra (Director, M/s. Deloitte), Mr. Kishor Nathani (Senior Advisor, UMTC Ltd.), Mr. Karthick Athmanathan (SVP & BU Head – EV & eMobility, M/s. Ashok Leyland), Mr. Gautam Patel (Principal Consultant, Coordinates Infrastructure Consulting), Mr. Hiren Joshi (Consultant, Coordinates Infrastructure Consulting) Mr. Wilfred Davidar (Retd. IAS, Additional Chief Secretary, Govt of TN), Mr. Shailendra Kaushik (Co-founder, Cities Forum), Mr. Vivek Chandran (Associate Director – Transport, Shakti Sustainable Energy Foundation), Mrs. Nayana Gunde (Former MD, Pune Mahanagar Parivahan Mahamandal Ltd), PMPML staff and others, for their guidance and review of interim results.

The team is hopeful of the project being a useful guide for deploying and integrating electric buses with existing public transport infrastructure and enhance capacity building.



ABOUT THIS REPORT

The report has been prepared as part of the bilateral technical cooperation project"Integrated Sustainable Urban Transport Systems for Smart Cities (SMART-SUT)" commissioned by the German Federal Ministry for Economic Cooperation and Development (BMZ) and jointly implemented by Deutsche Gesellschaft fuer Internationale Zusammenarbeit (GIZ) GmbH and Ministry of Housing and Urban Affairs (MoHUA), Government of India. The objective of the project is to improve the planning and implementation of sustainable urban transport systems in selected Indian cities.

The study focuses on e-Bus related Training Needs Assessment (TNA) in Public Transport Authorities (PTAs) and development of skill upgradation and addition mechanisms. The outcomes of this study are presented in three volumes as stated below:

Volume I identifies clear training needs in PTAs across e-Bus life cycle functions, various departments, and hierarchies.

Volume II presents detailed training modules coverage, their delivery mechanisms and national level institutional structure for sustainability and adoption.

Volume III reviews the existing organisational structure of large State Transport Undertakings (STUs) and city level Special Purpose Vehicles (SPVs). In addition, the study proposes changes in the organogram and recommends upskilling required at different staff levels for transition from Internal Combustion Engine buses to Electric buses.

CONTENTS

Acknowledgment	3	
1. Introduction	7	
1.1. Background	7	
1.2. Current Scenario	8	F
1.3. Need of the Study	8	
1.4. Objective of the TNA	9	
1.5. Assumptions and Considerations	9	
in the Study		
2. Approach and Methodology	11	
3. Electric Bus Activities		F
and Roles at PTAs	14	F
4. Existing Skill Levels and		ſ
Training Needs	18	
4.1 Overall Skill Assessment Results	18	
4.2 Function 1: Strategy Roadmap and Planning	19	
4.3 Function 2: Technical Specification Design	21	
4.4 Function 3: Procurement	23	
4.5 Function 4: Operations	24	
4.6 Function 5: Repair and Maintenance	25	
4.7 Function 6: Monitoring and Control	27	
4.8 Function 7: Scrapping and Recycling		
4.9 Elecctric Bus Training Needs for Key		
	29	
Roles at PTAs		
Roles at PTAs 5. Key Recommendations and Way Forward		

LIST OF TABLES

Table 1 Current Skill Level Representation 13

18

30

- Table 2. Level of electric bus Training Required at PTA
- Table 3. Electric bus Training Needs for Key Roles at PTAs

LIST OF FIGURES

Figure 1 Electric buses Sanctioned Under FAME-II Scheme	8
Figure 2 Stakeholders Engaged in electric bus Development in India	10
Figure 3 Approach and Methodology	11
Figure 4 Electric bus TNA Framework for PTAs	12
Figure 5 PTA Profiling	13
Figure 6 PTA Key Activities and Roles for Strategy, Roadmap and Planning	14
Figure 7 PTA Key Activities and Roles for Technical Specification Design	15
Figure 8 PTA Key Activities and Roles for Procurement	15
Figure 9 PTA Key Activities and Roles for Operations	16
Figure 10 PTA Key Activities and Roles for Repair and Maintenance	16
Figure 11 PTA Key Activities and Roles for Monitoring and Control	17
Figure 12 PTA Key Activities and Roles for Scrapping and Recycling	17
Figure 13. Current electric bus Skill Levels Across All Functions	19
Figure 14. Training Needs for Strategy Roadmap and Planning	20
Figure 15. Training Needs for Technical Specification Design	21
Figure 16. Training Needs for Procurement	23
Figure 17. Training Needs for Operations	24
Figure 18. Training Needs for Repair and Maintenance	25
Figure 19. Training needs for Monitoring and Control	27
Figure 20. Training needs for Scrapping and Recycling	28

TRAINING NEEDS ASSESSMENT FOR ELECTRIC BUSES IN INDIA VOLUME 1

ABBREVIATIONS AND ACRONYMS

6

Abbreviation	Full Form
AMC	Annual Maintenance Contract
ATR	Action Taken Report
BEE	Bureau of Energy Efficiency
BMS	Battery Management System
BMTC	Bangalore Metropolitan Transport Corporation
BS	Bharat Stage
CEA	Central Electricity Authority
CERC	Central Electricity Regulatory Commission
CNG	Compressed Natural Gas
CO ₂	Carbon Dioxide
DHI	Department of Heavy Industries
DISCOM	Distribution Company
DST	Department of Science & Technology
electric bus	Electric Bus
EVSE	Electric Vehicle Supply Equipment
FAME	Faster Adoption and Manufacturing of (Hybrid &) Electric Vehicles
FoR	Forum of Regulators
GCC	Gross Cost Contract
GDP	Gross Domestic Product
Gol	Government of India
GHG	Greenhouse Gas
GVW	Gross Vehicle Weight
HRTC	Himachal Road Transport Corporation
ICE	Internal Combustion Engine
IT	Information Technology
ITMS	Integrated Transportation Management System
Kms	Kilometres
KPI	Key Performance Indicator
KRA	Key Responsibility Areas
kWh	kilowatt-hour

MD	Managing Director
MIS	Management Information System
MoNRE	Ministry of New and Renewable Energy
MoEFCC	Ministry of Environment, Forest and Climate Change
MoE&IT	Ministry of Electronics and Information Technology
MoF	Ministry Finance
MoHUA	Ministry of Housing and Urban Affairs
MoM	Ministry of Mines
MoP	Ministry of Power
MoPNG	Ministry of Petroleum and Natural Gas
MoRTH	Ministry of road, Transport & Highways
NMMT	Navi Mumbai Municipal Transport
NCC	Net Cost Contract
0&G	Oil and Gas
0&M	Operation and Maintenance
0EM	Original Equipment Manufacturer
PIS	Passenger Information System
PPP	Public Private Participation
PT	Public Transportation
PTA	Public Transport Authorities
RFOP	Request for Quotation and Proposal
SERC	State Electricity Regulatory Commissions
SLAs	Service Level Agreements
SoC	State of Charge
STU	State Transport Undertakings
TCO	Total Cost of Ownership
TNA	Training Needs Assessment
VMs	Vehicle Manufacturers
WBTC	West Bengal Transport

West Bengal Transport Corporation



INTRODUCTION

₹3,545 Cr Allocated by the Indian Government for supporting adoption of 7,090 elecrtic buses by STUs 5,594 electric buses Have been sanctioned by the Government to 64 cities for intra-city and inter-city operations over the next 3 years ~800 electric buses have been deployed, as of April 2021(DHI)

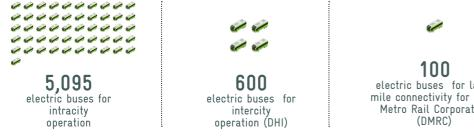
1.1 Background

In India, cities contribute to 82% of GDP and are responsible for 78% of greenhouse gas emission and air pollution. The transport sector in India alone accounts for approximately 13.2% of the total CO2 emissions, and road transport has been known to contribute up to 90% of total greenhouse gases emission from the transportation sector in India. As the country continues to urbanise rapidly, policymakers are continually working on plans that abide by the required emissions reduction. One such action is to incorporate electrification of buses operated by Public Transport Authorities (PTAs) for intra-city and inter-city operations. Public transport is considered as a sustainable mode of transport for various reasons, including its ability to move more people and simultaneously reducing congestion and pollution on the roads. Large Indian metropolitan cities depend on public transport system to meet a substantial share of commuting demands - 88% in Mumbai, 76% in Kolkata, 70% in Chennai, and 62% in Delhi. Although these cities have rail-based

metro system, bus based public transport system still forms an integral part of meeting the travel demand to a substantial level. Further the public transport system in other cities are primarily based on bus-based system. These buses are based on Internal Combustion Engine (ICE) and contribute towards carbon emission air pollution. A gradual transition from ICE to electric buses can help reduce carbon emissions from the mobility sector. To meet the Paris Climate Change Agreement targets, India declared reducing the emission intensity of GDP by 33%-35% by 2030 below the 2005 levels. The transition to electric buses can play a significant role in attaining this target and based on which the Government of India has drawn a public transport electrification plan and various efforts are being made to develop a comprehensive ecosystem to achieve the electrification target.

This study is an effort in this direction with an objective to identify the capacity building requirements and identify training requirement of various PTAs with this ambitious plan of transitioning to electric

Figure 1. Electric buses Sanctioned Under FAME-II Scheme



buses.

The study is divided into three volumes and this report is the first in the volume of three volumes summarizing Stage 1 i.e. identification of training needs. Subsequent volumes will include the structure of the training modules in Volume II and resource requirement for electric Bus training and capacity building program in Volume III.

1.2 Current Scenario

As of 2019, there were around 4,25,000¹ electric buses running on roads globally in municipal public transport fleets. China constitutes ~98% of the market, followed by Europe and the US. As of April 2021, India has reported to have about 800 electric buses plying on roads, a mere contribution of 0.5% to the total PTAs fleet of 1,40,000² buses. These early deployments are supported through a combination of subsidies from a scheme sponsored by the Government of India named FAME-I and further through the support of respective State Governments.

The on-going policy push from Government of India (Gol) for green mobility has resulted in launch of a bigger funding support to the bus electrification programme named FAME II scheme. This has further added momentum to adding electric buses in fleets. The government has allocated a total of INR 10,000 Crore (EUR 1.1 billion) funding support for demand incentives and charging

electric buses for lastmile connectivity for Delhi Metro Rail Corporation

infrastructure, of which INR 3,545 Crore (EUR 406 million) is for supporting adoption of 7,090 electric buses by the PTAs. If PTAs wish to access the funding support under this scheme, they are required to follow a standard contracting model based on Gross Cost Contract (GCC) and guided by standard Model Concession Agreement (MCA). This way the effort is to unify the market based on standard terms and conditions and thus invite large players to bid for the projects. Under this scheme, the Government of India has sanctioned a total of 5,595 electric buses to 64 cities for intra-city and intercity operations over the next three years commencing from 1st April 2019.

In a move to augment 'Make in India' initiative, the FAME II scheme mandates a minimum 40% localisation content. This transition to electric buses has the potential to create significant economic, social, and environmental benefits for Indian cities. Over their lifetime, 5,595 electric buses sanctioned for the subsidy will run nearly 3 billion km without tailpipe emissions, produce oil import savings of 55 lakh (5.5 million) barrels equivalent to INR 3,600 crore (EUR 412 million) and avoid 12 lakh (1.2 million) tons of CO2 emissions³.

1.3 Need of the Study

With such an ambitious program of bus electrification with a strong Government subsidy support there are still several

¹ https://www.citylab.com/transportation/2019/06/electric-bus-china-grid-ev-charging-infrastructure-battery/591655/ ² PTAs Profile and Performance Report 2016-17 by CIRT, Pune ³ Building an Electric Bus Ecosystem in Indian Cities

barriers faced by various stakeholders that have delayed the implementation of the programme and market uptake. Initial experiences have revealed a very large gap in understanding and expertise required in PTAs for electric buses adoption and further skills required with local manufacturing base to support 40% localization requirements. As Electric buses have different operations and management (O&M) requirements through their lifecycle compared to the ICE buses which means the owners, operators and managers need to have adequate knowledge of the electric buses technology.

This includes knowledge support specific to electric buses around tools, processes, skills for effective life cycle management across planning, specification design, procurement, charging infrastructure setup and operations, integration with legacy fleet, monitoring and control, safety, disposal/ recycling and others.

To address the skills barrier within PTAs, there is a strong need to undertake an industry wide systematic diagnosis of Training Need Areas for PTAs.

Various stakeholders related to bus electrification in electric bus value chain, is shown in Figure 2.

This Project looks into the area of training needs assessment at various PTAs' level and identification of their training needs for adoption and transition from ICE buses to electric buses.

1.4 Objective of the TNA

The study intends to compliment various efforts being made in building a sustainable ecosystem for electric buses adoption in India with training and capacity building being identified as an important component that need to be focused. This study aims to assess the existing skill gaps at PTAs level across electric bus life cycle stages and identify

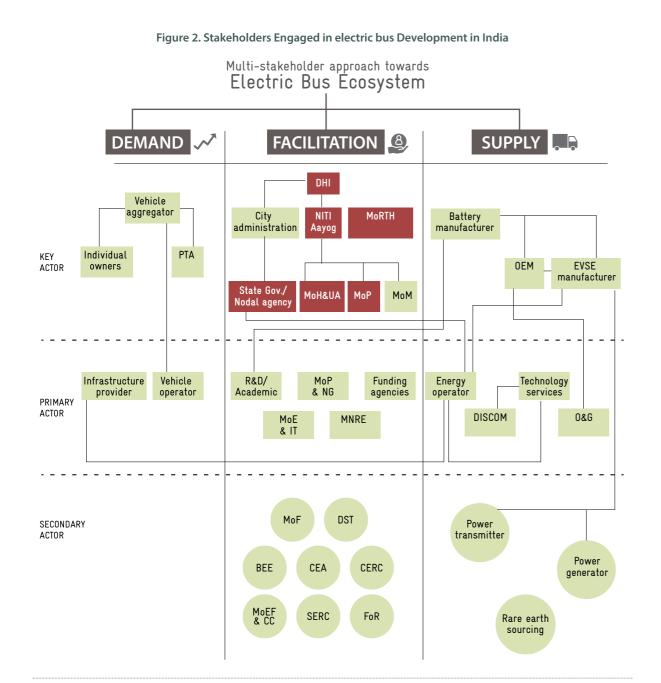
training needs. The key objectives of the study are:

- Review and understand the experiences of an early adopter of electric buses in cities, followed by gap identification in the capacities that requires to be plugged for successful electric buses adoption
- Undertake Training Needs Assessment (TNA) at various levels of PTA's across the electric bus life cycle management
- Assistance to the Gol endeavours to increase adoption of electric buses as envisaged in FAME II scheme through upskilling PTAs' capacities

1.5 Assumptions and Considerations in the Study

The report includes detailed analysis of electric bus skill gaps and training needs for PTAs in India across electric bus life cycle stages. Some assumptions and considerations made during setting up the TNA framework and analysis of the study are as follows:

- PTAs face multiple issues, including lack of training for conventional ICE buses. This report looks into incremental training needs they would need for adoption and integration of electric buses only. It does not dive into common aspects of conventional and electric buses.
- The TNA framework is developed for PTAs irrespective of the mode of procurement (outright purchase or PPP). Accordingly, the Training Modules with a high level course contents have been identified for all electric bus functions and can be imparted as relevant for specific PTA.
- The results are based on the survey conducted at four PTAs, though these are well selected across geography and have different models and makes of electric buses and at different life cycle stages of their electric bus adoption. Additionally, experts' views were taken to further refine the findings of the study.



PTA Public Transport Authorities DHI Department of Heavy Industries MoRTH Ministry of road, Transport & Highways MoHUA Ministry of Housing and Urban Affairs MoP Ministry of Hower MoM Ministry of Mines MoPNG Ministry of Petroleum and Natural Gas MoEFCC Ministry of Environment, Forest and Climate Change OEM Original Equipment Manufacturer EVSE Electric Vehicle Supply Equipment MoEIT Ministry of Electronics and Information Technology

10

MNRE Ministry of New and Renewable Energy MoF Ministry Finance DISCOM Distribution Company O&G Oil and Gas DST Department of Science & Technology BEE Bureau of Energy Efficiency CEA Central Electricity Authority CERC Central Electricity Regulatory Commission SERC State Electricity Regulatory Commissions FoR Forum of Regulators

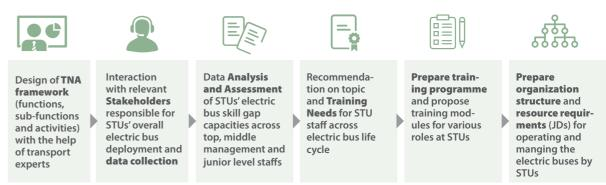


APPROACH AND METHODOLOGY

A Training Needs Assessment (TNA) is the first step for the development of any successful training program. Accordingly, in this study, training needs assessment has been conducted by identification of the individuals' current levels of competency, skills or knowledge in one or more areas and compares the competency level to the required competency standard as a result of adoption of electric buses.

The following steps as shown in Figure 3, have been used to assess current skill levels and identify training needs for PTAs across different departments and roles involved in various life cycle stages of electric buses at the PTAs:

Figure 3. Approach and Methodology



TNA Framework Design

The design of TNA framework across electric bus life cycle includes seven functions, as shown in Figure 4. Each of these functions are sub-divided into sub-functions (total 28) and further into activities (these activities are further elaborated in Chapter 3). This framework and essential set of functions and sub-functions involved in electric bus adoption by PTAs, were developed in consultation with various electric bus stakeholders and experts in the transport sector. All these functions and sub-functions are applicable for successful deployment

TRAINING NEEDS ASSESSMENT FOR ELECTRIC BUSES IN INDIA VOLUME 1

Figure 4. Electric bus TNA Framework for PTAs

ŝ	ß	晓	╺-€_	X		0
Strategy Roadmap and Planning	···≻ Technical Specification Design	··· > Procurement	···≻ Operations	→ Repair and Maintenance	Monitoring and Control	 Scrapping and Recycling
Need for electric buses Size and Technology Selection Long-term Transition Strategy Manpower Planning and Staffing	Power Requirement Range Requirement Battery Selection and Sizing Charging and Electrical High Voltage Systems Selection and Sizing Depot and	electric bus Purchase Specification Contract and Performance Documentation Stores and Purchases	electric bus Route Network and Operations Planning electric bus, Crew and Chargers Scheruling electric bus Driving	electric bus Charging Preventive Maintenance, Breakdown Repairs and Overhauling Batteries & BMS Batteries & BMS Thermal Management System of Batteries Electronics, Sensors, Wiring, Fuses etc.	ITMS and MIS	End-of-Life Definition and Tracking Crap Disposal
	Terminal Infrastructure Requirements Spare Parts Specifications ITMS Specifications			Motors, Drive, Controllers and Regenerative Braking electric bus Charging Air Conditioning		

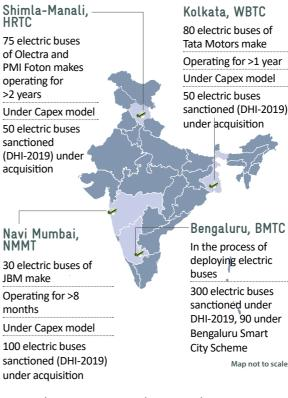
of electric buses through their life cycle irrespective of the mode of procurement (outright purchase or PPP).

Interaction with Stakeholders

12

Different questionnaires for supply and demand side stakeholders were developed for online surveys and in-person consultations respectively. A skill scale of 'Low', 'Medium' and 'High' was used in the survey questionnaire to assess the current skill levels of PTA staff based on various electric bus activities. The 'High' rating selection for a particular activity would mean PTA staff has requisite skills for that activity, while 'Low' and 'Medium' rating selection would indicate skill gaps to be acquired for better outcome from that activity. Within demand side (i.e. PTA), the survey has been conducted across different hierarchical roles (top management, senior management, middle management driver, technicians and storekeepers), departments (Traffic, Civil, Electrical, Mechanical, IT, Procurement) and units (corporate office, depot, terminal, workshop). The electric bus PPP operator/vehicle manufacturer's staff including managers, engineers, supervisors and technicians were also consulted. The interviewed personnel were requested to rate current skill levels corresponding to various electric bus activities in which they and their departments are involved. The survey was led by a team of domain experts through in-person visits to four PTAs, as

Figure 5. PTA Profiling



shown in Figure 5. The PTAs selection was guided towards obtaining a balanced and optimal representation of current adoption of electric buses in India to enable study results' applicability to all PTAs.

Moreover, in order to get deeper insights from supply side stakeholders and related industries, an online survey was conducted for the aforesaid functionalities. The main objective was to understand an external stakeholder's perspective about the skill sets in PTAs for perceived roles and required training needs for electric bus adoption since they frequently interact with PTAs in their respective roles and purposes (business/advisory). The survey respondents from the supply side included, electric bus vehicle manufacturers, battery and charger manufacturers, and remaining from other related organisations and industry experts (actively involved in electric buses, their subsystems and or their infrastructure and the

market development).

PTAs' Electric Bus Skill Assessment

The assessment of PTA electric bus skill levels across all hierarchies were based on the survey data collected through online surveys and in-person consultations. The data was further consolidated at function and sub-function levels. To obtained a combined perception of current skill levels vs required skill levels for successful adoption of electric buses. The low, medium, and high skill response ratings obtained from the respondents were combined into weighted average score at individual electric bus activity and sub-function levels. For easier visualisation, this is then converted to a 4-pointer percentile (0-100%) score and represented into four colour coded skill

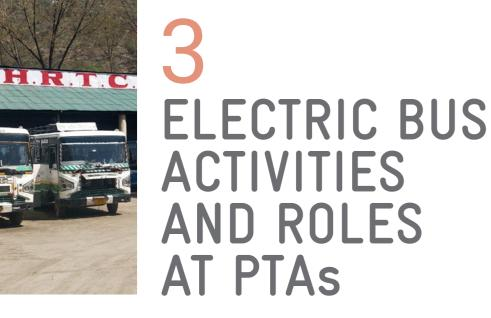
Table 1. Current skill level representation

Percentile Score	Color Code	Currently available Skill Levels of STUs w.r.t. electric buses	Level of Training Needs
(85%, 100%]		High	Low
(65%, 85%]		Fair	Medium
(35%, 65%]		Medium	Fair
[0, 35%]		Low	High

levels, as shown in Table 1.

PTA Training Needs Identification

Different skill levels with reference to functions, sub-functions and activities at PTAs are broad indicators of skill gaps in PTAs, leading to different levels of training needs (as shown in Table 1). These unmet training needs limit overall PTA staff abilities to effectively manage various PTA functions related to electric buses. The training needs identified through this systematic assessment will be utilised to develop training modules for PTAs (across different departments, roles and hierarchies). These training modules when methodically



The electric bus ecosystem at PTAs level is divided into seven main functions as explained earlier in Chapter 2. These functions group typical activities undertaken by different departments and roles at various PTAs.

Strategy, Roadmap and Planning Electric bus technology is continuously evolving to address realworld challenges and having updated strategic roadmap and planning is imperative for a smooth transition from the existing ICE to electric bus fleet. It will help PTAs in decision making for electric bus adoption from scratch and to further scale-up in a systematic manner. Some of the key activities across various PTA roles are identified, and is shown in Figure 6:

Figure 6. PTA Key Activities and Roles for Strategy, Roadmap and Planning

Key Activities	PTA Roles
Identify the need for electric bus	Top Management (MD, Joint MD)
Select the right size and technology (for electric bus, battery and charging systems) as per driving conditions	Senior Management (Heads of Traffic, Civil, Electrical, Mechanical, Procurement, Finance,
Plan for year-wise fleet	and IT Departments)
augmentation, staff requirement and funding strategy	Middle Management (Depot Manager, Works Manager and others)

Technical Specification Design Designing technical specification of electric buses, their systems, sub-systems and defining the Key Performance Indicators (KPIs)/ Service Level Agreements (SLAs) are critical for electric bus procurement. Therefore, it is important for PTAs to understand these technical aspects to make appropriate choices for standardising electric bus acquisition. Various activities under this function are represented in Figure 7:

Figure 7. PTA Key Activities and Roles for Strategy, Roadmap and Planning

,***	Key Activities		PTA Roles
	Understand power requirements by different systems and sub-systems	8	Senior Management (Heads of Mechanical, Civil, Electrical
A	Understand battery sizing (kWh),		and IT Departments)
	charging systems and their selection parameters	0	Middle Management (Works Managers, Engineers
29	Estimate the operational range (kms) based on battery sizing and charging systems	and Su	and Supervisors)
9	Determine depot infrastructure, spare parts and ITMs requirements		

Procurement

Procurement is one of the most critical function for a smooth and economical transition to electric bus fleet. Post specification design, PTAs need to develop required tender documents of electric buses and other associated services procurement. Figure 8 lists down key activities essential for harmonising the electric bus procurement process:

Figure 8. PTA Key Activities and Roles for Procurement

\$	Key Activities		PTA Roles
	Define electric bus, its aggregates specifications and operational plans		Senior Management (Heads of Mechanical, Civil, Electrical an IT Departments) Middle Management (Works
	Detail performance SLAs, associated incentives and disincentives		
	Define quality assurance parameters and spare parts inventory		Managers, Engineers and Supervisors)
)	Mention supply of user service, repair, spare parts manuals and necessary training to PTA staff		

Operations

16

In case of ICE buses, PTAs have necessary skillsets to operate the services immediately after the quality check of procured fleet. However, in case of electric buses, there are new areas that needs to be understood to operationalise the electric bus fleet, such as operating range between consecutive charging; locations of the charging infrastructure; interoperability of charging systems; and other associated matters. PTAs can achieve better operational outputs by understanding the importance of the activities mentioned in Figure 9:

Figure 9. PTA Key Activities and Roles for Operations

Key Activities	PTA roles
Plan and schedule electric bus (route)-	Senior Management (Heads of
charging-crew system	Traffic, Mechanical and Electrical
Provision of additional space and time	Departments)
schedule for electric buses charging,	Middle Management (Depot Manager,
maintenance and parking requirements	Traffic Officers, Works Managers and
Plan electric bus fleet operations,	Engineers)
charging, scheduling and monitoring in-	Technicians (responsible for charging
sync with the existing ICE buses fleet	and monitoring of electric buses)

Repair and Maintenance Good repair and maintenance are crucial for keeping the fleet up and running efficiently. Unlike conventional buses, electric buses require less maintenance but call for quite different skillssets. In most of the current contracts, the vehicle manufacturer itself is responsible for repair, maintenance and disposal of electric buses. However, PTA technical staff need to have a strong understanding of all aspects related to this function for efficient supervision. Some of the key activities which play a very important role for improving repair and maintenance are represented in Figure 10:

Figure 10. PTA Key Activities and Roles for Repair and Maintenance

	Key Activities		PTA Roles
<u>R</u>	Regular maintenance of the fleet and charging infrastructure, preventive maintenance and overhauling procedures	8	Senior Management (Heads of Mechanical, Electrical and ITMS Departments)
	of electric buses and their sub-systems		Middle Management (Works Manager,
Fault diagnosis and replacement	θ	Engineers and Supervisor)	
	procedures, maintaining spares, materials and tools inventory	ai.	Senior Technicians and Junior Technicians in different trades

Monitoring and Control Monitoring and Control function for electric buses primarily focus on data analytics by compiling and analysing electric bus operations and performance data through automatic systems (like ITMS), building relevant MIS system and the dashboards for different departments and roles to drive improvements. To optimise operational management, monitoring and control systems play an essential role, and this can be achieved by focusing on activities shown in Figure 11:

Figure 11. PTA Key Activities and Roles for Monitoring and Control

	- ,	
*	Key Activities	PTA Roles
	Collect data and analyse at all levels – electric buses, batteries, charging systems etc.	Senior Management (Head of IT Department)
Q	Collect data and analyse operational parameters with reference to physical and financial performance, energy efficiency, safety, service quality, SLAs and contract enforcement, and overall system monitoring of PTA performance	Middle Management (Depot Manager, Supervisor and Works Manager)
Scrapping and Recycling Real-world performance of electric buses, batteries and their life cycle benefits are currently not being monitored and are not accessible to PTAs in the country. This is majorly due to the unavailability of monitoring systems at PTA level. Further, PTAs have not faced bigger issues pertaining		to end-of-life replacements, disposal of electric buses and their aggregates since vehicle manufacturers provide warranty for more than 5 years and the private service providers' contract ranges between 8-10 years. Key activities represented in Figure 12 are essential for PTAs to understand scrapping and recycling processes: toles for Scrapping and Recycling
Key Activities		PTA Roles
Understand and define end-of-life for electric buses and different sub-systems (to execute timely replacements), their associated inventory planning and accounting of asset depreciation to		Senior Management (Heads of Mechanical, Stores and Purchase Departments)
		Middle Management (Works Managers,

arrive at right TCO Disposal of batteries through certified centres to avoid environmental hazards, and capture economic value in its residual life through reuse and or recycling

The above activities/roles were studied for four PTAs and a mapping of skill level available with skill level required is undertaken to identify the training required.

Engineers, Supervisors)

Drivers, Technicians and Storekeepers



EXISTING SKILL LEVELS AND TRAINING NEEDS

This section identifies the skill gaps between electric bus specific skill sets and those which are already available in PTAs across various levels. The current electric bus specific skills of PTA staff are assessed with responses from both the supply and demand side stakeholders and aggregated at overall functional and their respective subfunctional levels.

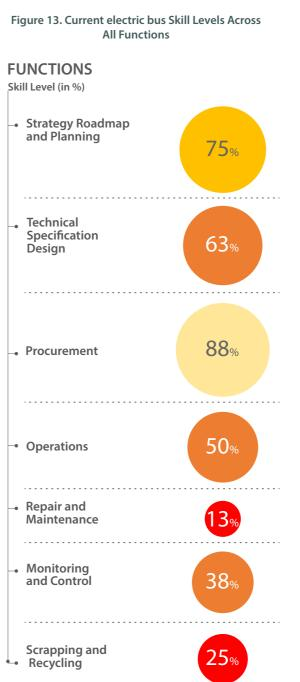
On the basis of the identified skill gaps, training needs at functional and subfunctional levels for electric bus deployment are identified. These training needs are further aggregated for different electric bus specific roles in the PTA across various organisational hierarchies. The extent/ level of training is divided into four categories namely 'Low, Medium, Fair and High.' These are mapped to skill level and use same colour codes as shown in Table 2: Table 2. Level of electric bus Training required at PTA



4.1 Overall Skill Assessment Results

Based on the skills gap analysis, the current skill levels across all functions of different staff categories in PTAs are represented in Figure 13.

As PTAs have experience in procuring conventional buses through the decades and hence, have experience in related functions including strategy roadmap and planning and technical specification design. Accordingly, these functions show a relatively better skill score in comparison to other functions. However there are some gaps that need to be filled in these areas.

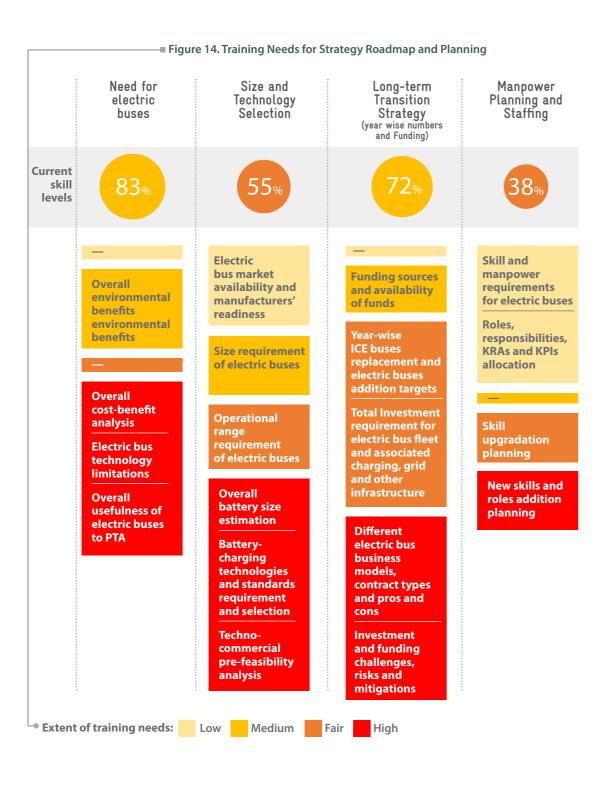


The procurement skills are valuable in transitioning to electric buses and PTAs have shown effective performance in procuring electric buses through FAME-I and/or FAME-II schemes. However, due to the early stages of electric buses deployment on day-to-day operations, the PTAs and staff have not shaped their hands-on skills in functions like repair and maintenance, operations, monitoring and control – skill level for these mentioned functions is still below 50% (Figure 13).

The existing skills analysis has been undertaken in detail for various hierarchies within the PTAs.

4.2 Function 1: Strategy Roadmap and Planning

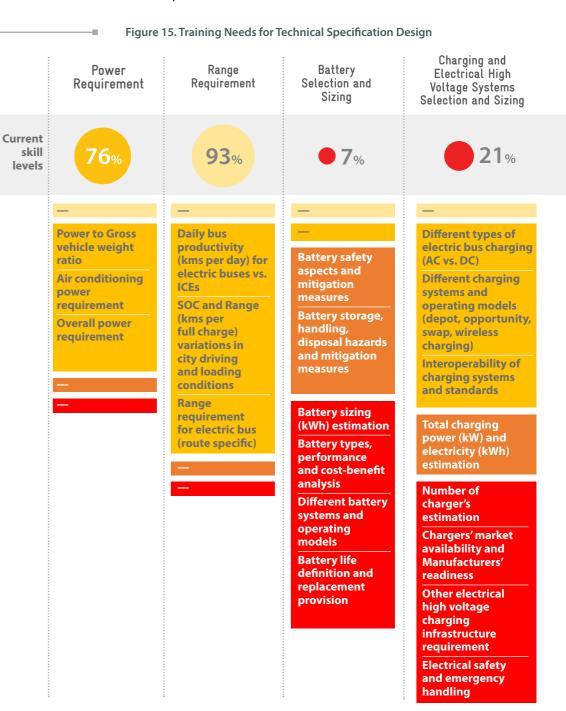
PTAs are reported to have 'fair' skill level in overall strategy roadmap and planning function. However, they are missing necessary skill sets to lay down a holistic planning for electric buses, resulting a delay in deployment and overall sub-optimal performance. Figure 14 presents skill levels and detailed activity-wise training needs for PTAs across each sub-function.



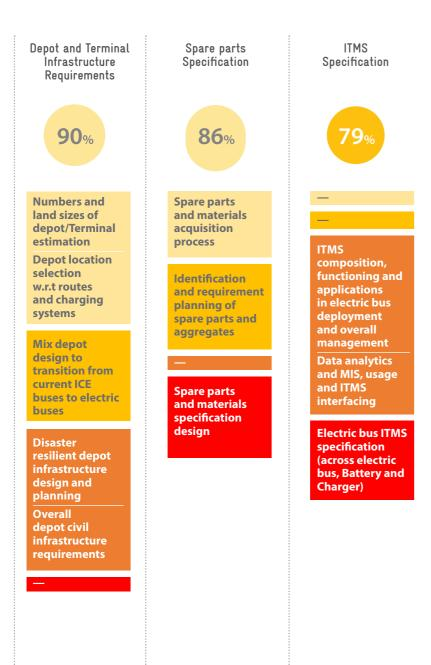
20

4.3 Function 2: Technical Specification Design The PTAs are reported to have 'medium' skill level in overall technical specification

design function. These current skill levels are resulting into sub-optimal choice of battery sizes and resulting in operational challenges of not meeting expected range,

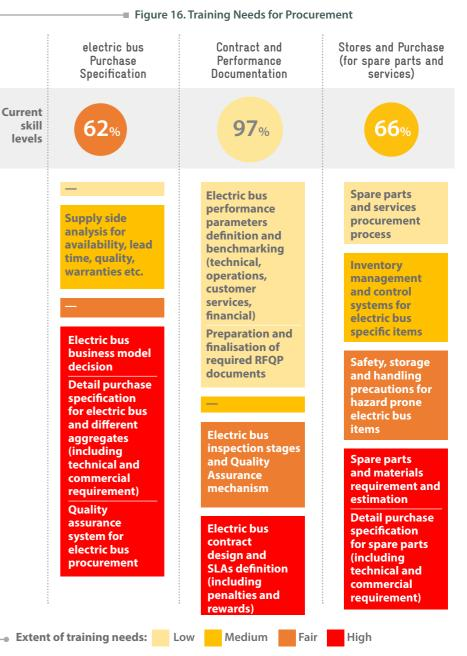


besides reduced electric bus productivity and revenue shortfalls. Figure 15 presents



🚑 4.4 Function 3: Procurement

The PTAs are reported to have 'high' skill level in overall procurement function due to past experience in procuring electric buses under FAME I and FAME II. However, in recent times PTAs have been facing delays and/or cancellation of tenders, some of the reasons being - not having enough skill sets for designing suitable technical aspect of electric bus tenders; sub-optimal price discovery through tender leading to high acquisition price of electric buses; delayed in order delivery; weak contract enforcement, etc. Figure 16 presents skill levels and detailed activity-wise training needs for PTAs across each sub-function.



22

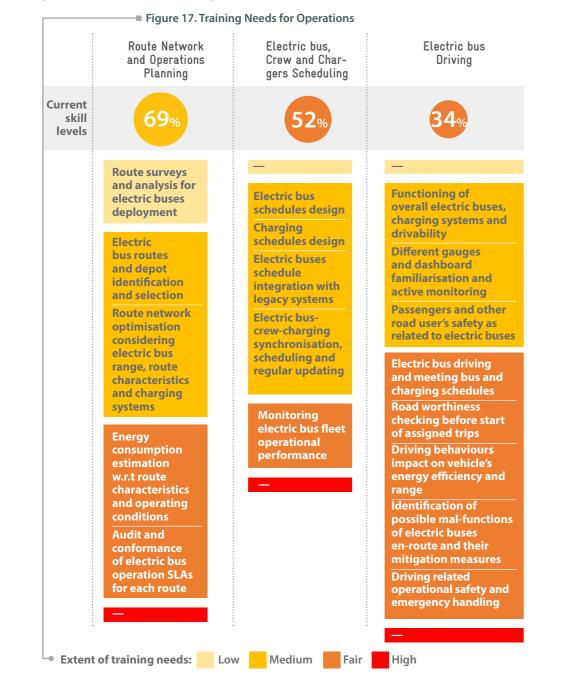
23

Low Medium Fair High

$\Box \phi^{\Box}$ 4.5 Function 4: Operations

The PTAs are reported to have 'medium' skill level in overall operations function. The current operational skill levels of PTAs have led to underutilisation of assets, since a large number of standby electric buses have to be put on reserve fleet to meet unpredictable

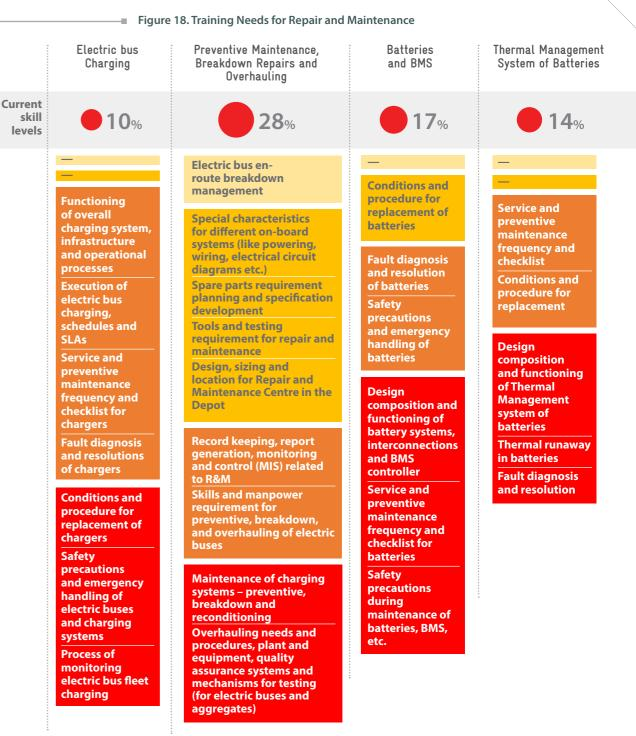
battery-range-charging requirements which consequently affect overall productivity. This also leads to irregular route schedules, affecting customer services. Figure 17 presents skill levels and detailed activity-wise training needs for PTAs across each subfunction.



X 4.6 Function 5: Repair and Maintenance

The PTAs are reported to have 'low' skill level in overall repair and maintenance function. Due

to lack of specific technical skill sets PTAs face delays in undertaking preventive and maintenance activities of electric buses and



in breakdown repairs, leading to higher wise training needs for PTAs across each downtime of electric buses. Figure 18 sub-function. Motors, Drive, Electronic, Sensors, Communications Controllers and Wiring and Fuses etc **Regenerative Braking** Low and high Design and Different voltage electronic functioning of scenarios for systems different wired regeneration functioning, and wireless and impact on wiring diagrams, on-board battery SOC and wiring, location Communication operating range and physical systems identification Fault diagnosis Design and resolutions Fault diagnosis composition and of different and resolutions functioning of of on-board electronics traction motors, Communication other Motors, Conditions and systems drives and procedure for controllers replacement of different Service and electronics preventive maintenance frequency and Service frequency, checklist for check list and different motors maintenance Fault diagnosis of different and resolutions electronics and wiring of different motors **Functioning and** handling of On-**Conditions and Board-Diagnostic** procedure for replacement of (OBD) tool different motors

end-up with having unexpected delays

Air Conditioning Design composition and functioning of AC circuit **AC load impact** on battery power Service and preventive maintenance frequency and checklist for AC **Fault diagnosis** and resolution of AC

presents skill levels and detailed activity-



4.7 Function 6: Monitoring and Control

Based on the skill level assessment results, PTAs have 'medium' skill level in overall monitoring and control function. The existing skill levels of PTA staff are not adequate to identify the reasons responsible for reduced operational ranges compared to those as per contract. This results into ambiguity in fixing responsibility of between PTA, vehicle manufacturer and private operator operator. Figure 19 presents skill level and detailed activity-wise training needs for PTAs across each subfunction.

Functioning of systems

1



High

4.8 Function 7: Scrapping and Recycling

PTAs have 'low' skill level in overall scrapping and recycling function. They currently lack clarity on battery life expectancy and its reuse/ recycling processes, although this approach is required at a later stage, it is extremely important that PTA understands this process. Figure 20 presents skill levels and detailed activity-wise training needs for PTAs across each sub-function.

4.9 Electric bus Training Needs for key Roles at PTAs

Further to identification of specific training areas across various functions, skills gaps analysis was undertaken for various hierarchical roles within a typical PTA. Based on this analysis, the extent of training needs at various sub-functional level for respective electric bus related roles are identified and presented in Table 3.

The colour coding represents the extent of training needs as used earlier for electric bus activity level.

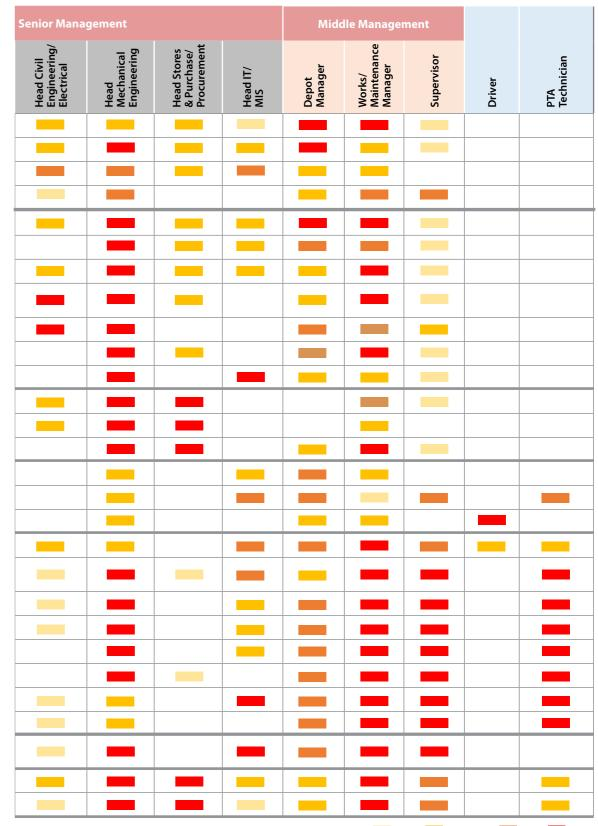
TRAINING NEEDS ASSESSMENT FOR ELECTRIC BUSES IN INDIA VOLUME 1

31

1

Table 3. Electric bus Training Needs for Key Roles at PTAs

Functions	Management level	Top Management	
	Sub-functions	MD/ CMD/ Joint MD	Head Traffic
Strategy Roadmap and Planning	Need for electric buses		
	Size and Technology Selection		
	Long-term Transition Strategy		
	Manpower Planning and Staffing		
Technical Specification Design	Power Requirement		-
	Range Requirement		
	Battery Selection and Sizing		
	Charging and Electrical High Voltage Systems Selection and Sizing		
	Depot and Terminal Infrastructure Requirements		
	Spare Parts Specification		
	ITMS Specification		
Procurement	electric bus Purchase Specification		
	Contract and Performance Documentation		
	Stores and Purchase		
Operations	Route Network and Operations Planning		
	electric bus, Crew and Chargers Scheduling		
	electric bus Driving		
Repair and Maintenance	electric bus Charging		
	Preventive Maintenance, Breakdown Repairs and Overhauling		
	Batteries and BMS		
	Thermal Management System (TMS) of Batteries		
	Motors, Drives, Controllers and Regenerative Braking		
	Electronics, Sensors, Wiring, Fuses etc.		
	Communications		
	Air Conditioning		
Monitoring and Control	ITMS and MIS		
Scrapping and Recycling	End-of-Life Definition and Tracking		
	Scrap Disposal		



KEY RECOMMENDATIONS

India has an ambitious program for bus electrification. In order for this program to be successful, entire ecosystem around electric buses deployment needs to be built and the Government of India is working on various components of this ecosystem and has undertaken various policy level studies. One area that has consistently been identified in such studies is training and capacity building of the PTAs.

Bus technologies have continuously advanced over the decades and PTAs have managed to acknowledge the changes from diesel-powered buses to CNG ones; up-gradation of emission norms, i.e. BS I to BS-VI; and shift from high floor to low floor buses. The evolution of bus transportation through different times has been rough and challenging, proving the need for an enhanced training module in recent times. The role of vehicle manufacturers had always been very important in the formative years of acquisition and deployment of new technologies by working closely with PTAs and helping them build requisite new skills and infrastructure. Similar approach and

coordination are necessary for the current phase of technological transition from ICE buses to battery-powered electric buses to achieve faster transition and successful penetration of electric bus fleet.

As procurement, operations and management requirements of deploying electric buses shall require different skills in these areas, GIZ has initiated this study to address the training requirements at PTA level in order to initiate a dialogue to develop a comprehensive road map and delivery of National Capacity Building Training Program for electric bus deployment.

The transition to electric buses is capital intensive because of the higher costs of electric buses along with the additional expenditure on charging and back-end grid infrastructure. Moreover, deployment of electric buses requires a proper knowledge of battery types, sizes, charging capacity and rating as well as their controllers, associated energy infrastructure, and strategies that influence the overall design, cost and performance. Hence, a systematic and holistic planning and deployment strategy is essential for Indian cities to ensure a smooth transition to electric buses fleet.

This TNA study identifies skill gaps (between required skill sets and those currently available in PTAs) for sustainable electric buses deployment across electric bus life cycle functions, sub-functions and activities.

This study aims to bring out quantum and depth of skill upgradation for different functions and sub-functions across various roles in PTAs.

The key skills different functional levels are:

In **Strategy Roadmap and Planning** function, PTAs show 'fair' skill level but missing holistic planning and delayed actions leading to insufficient preparations to provide requisite infrastructure support to the operator, resulting in delay in deployment and suboptimal performance.

In **Technical Specification Design** function, PTAs have 'medium' skill level leading to sub-optimal choice of battery size and results in operational challenges of not meeting expected range, besides reduced electric bus productivity and revenue shortfalls.

In **Procurement** function, PTAs have 'high'skill level due to past experience in procuring electric buses under FAME I/ II, however, still there are challenges leading to delayed and/ or multiple times cancellation of tenders; high price of acquisition of electric buses with a lesser chance for discovery of optimal price; delayed delivery; and/or weaknesses in contract enforcement.

In **Operations** function, PTAs have 'medium' skill level reflected in weak operation plans resulting into poor utilisation of assets as a large number of standby electric buses have to be reserved to meet unpredictable battery-range-charging requirements, consequently hampering fleet productivity. Also, it leads to irregular route schedules affecting customer services because of schedule disruptions of electric buses charging.

In **Repair and Maintenance** function, PTAs have 'low' skill level leading to delays in undertaking preventive and maintenance activities of electric buses, delays in breakdown repairs, etc. and hence higher downtime of electric buses.

In **Monitoring and Control** function, PTAs have 'medium' skills in using data analytics and systematic Management Information Systems (MIS), leading to failure in the diagnostic process and inadequacy in identifying the reasons for reduced operational ranges vs. those contracted, with consequent ambiguity in fixing responsibility of ownership between PTA, vehicle manufacturer and private operator.

In **Scrapping and Recycling** function, PTAs have 'low' skills, leading to lack of clarity on battery life expectancy and its reuse/ recycling procedure, though this approach is required at a later stage.

Following are the extent of Training Needs across PTA hierarchies (and roles):

Top Management includes MD/CMD/ Joint MD level of roles and their training needs range from 'medium' to 'fair' for Strategy Roadmap and Planning function. It will be useful for individuals to undergo familiarisation training on major electric bus management functions for making important decisions

Senior Management includes various Functional Heads (Traffic, Mechanical, Civil, Procurement, IT) and their training needs range from 'medium' to 'high' across most functions. These Functional Heads play a vital role at PTAs as they lead electric bus management across important functions

Middle Management includes Depot Manager, Works / Maintenance Manager and Supervisors and their broad training needs range from 'medium' to 'fair' across

all functions. These roles at PTAs play major responsibility of managing day-to-day operations and upkeep of buses and chargers for ensuring prompt customer service.

Drivers, Technicians and Storekeepers; their broad training coverage ranges from 'fair' to 'high' extent for their respective day-to-day driving repair and maintenance functions.

Various stakeholders including vehicle manufacturers, industry associations, training institutes, skills and certification institutes, standards and testing organisations, academic and R&D institutes, multilateral and Government and Ministries, have earlier joined hands with PTAs organising training and capacity building programs to facilitate a smooth transition to cleaner and sustainable transport systems. Some recommendations to key stakeholders are brought out in Figure 21.

India has a strong opportunity at hand to deepen its public transportation share and leverage clean electric buses for this transition and emerge amongst top global leaders. Timely development of PTAs capacity to steer them in this important transition and to simultaneously retain India's competitive advantage shall only be possible with coordinated and complementary working relationships between PTAs and other electric bus stakeholders. This can only be done by undertaking a National Level Training and Capacity Building Program on electric buses. To take this forward, the study will progress further with identification of training module and high level course structure and resources required to conduct the training program. This will be covered in the forthcoming volumes as mentioned below:

- Volume II focuses on structured Training Program which would help PTA personnel with their skill upgradation. This training program will involve various industry stakeholders to rightly develop and deliver training modules. This will raise the knowledge, skills and abilities of the trainees to improve the electric bus life cycle management.
- Volume III focuses on resource requirements in PTA organisation structure at various levels, for delivering various functions anticipated for operating and managing the electric buses. This will include the type of resources and their numbers, qualification, job descriptions (JDs), and roles and responsibilities.

Notes



As part of the Indo-German bilateral cooperation, both countries have agreed upon a strategic partnership - Green Urban Mobility Partnership (GUMP) between Ministry of Housing and Urban Affairs (MoHUA) and Federal Ministry for Economic Cooperation and Development (BMZ). Within the framework of the partnership of technical and financial cooperation, the German government will support improvements of green urban mobility infrastructure and services, strengthen capacities of national, state, and local institutions to design and implement sustainable, inclusive, and smart mobility solutions in Indian cities. As part of the GUMP partnership, Germany will also be supporting in expanding the public transport infrastructure, multimodal integration, using low-emission or zero-emission technologies, and promoting non-motorised transport in India. Through this strategic partnership, India and Germany intend to jointly achieve effective international contributions to fight climate change.